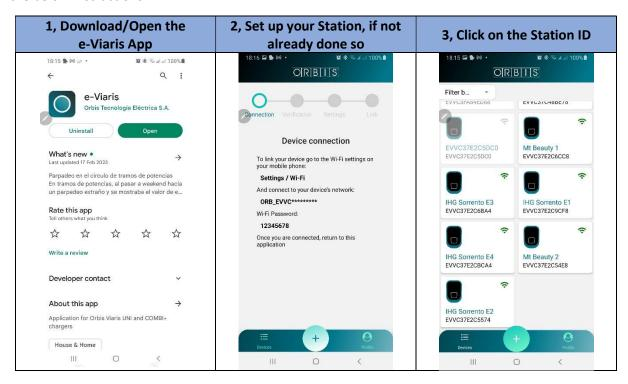
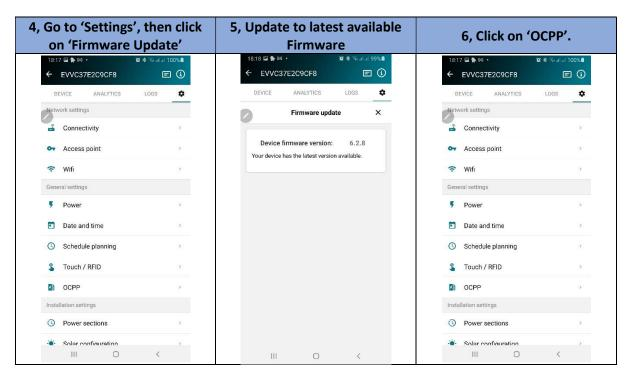


## **Viaris – Set Charging Management Platform**

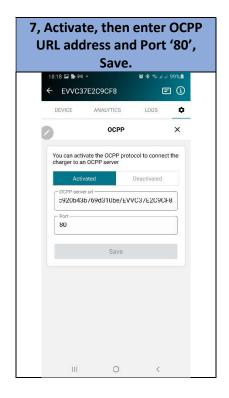
## 1 Set up Procedure.

Follow the below instructions:









URL address is - ws://connect.longship.io/e42d233f0093415c920b43b769d310be/[StationID]

## Step 10:

Contact Charge Hub (<a href="mailto:support@chargehub.au">support@chargehub.au</a>) and provide the following details:

- EVV ID of the Station
- Name and Address of the Station. Ideally, the exact GPS coordinates and directions of where the Station is installed.

## Notes:

- 1. If the Site is remote, then it always pays to give go back into the App and double check that all of the changes made were saved.
- 2. If any challenges, then call Charge Hub support on 1300 98 67 67